

Jefferies Asia Forum 9 September 2021

Heath Sharp Chief Executive Officer

Andrew Johnson
Chief Financial Officer

RELIANCE WORLDWIDE CORPORATION LIMITED ABN 46 610 855 877





Important Notice

This presentation contains general information about Reliance Worldwide Corporation Limited's activities at the date of presentation (9 September 2021). It is information given in summary form and does not purport to be complete.

The presentation is not an offer or invitation for subscription or purchase of or a recommendation of securities in any jurisdiction. It is not intended to be relied upon as advice to investors or potential investors and does not take into account the investment objectives, financial situation or needs of any particular investor. These should be considered, with or without professional advice, when deciding if an investment is appropriate.

Information, including forecast or forward looking information, in this presentation should not be considered as a recommendation in relation to holding, purchasing or selling shares, securities or other instruments in Reliance Worldwide Corporation Limited. Due care and attention has been used in the preparation of forecast and forward looking information. However, actual results may vary from forecasts and any variation may be materially positive or negative. Forecasts by their very nature are subject to uncertainty and contingencies many of which are outside the control of Reliance Worldwide Corporation Limited and Reliance Worldwide Corporation Limited cautions against reliance on any forward looking statements or forecasts, particularly in light of the current economic climate and the significant volatility, uncertainty and disruption caused by COVID-19. Past performance is not a reliable indication of future performance. Except as required by applicable regulations or laws, Reliance Worldwide Corporation Limited does not undertake any obligation to publicly update or review any forward looking statements whether as a result of new information or future events.

This presentation contains references to the following non-IFRS measures: EBITDA, EBIT, Adjusted NPAT and Adjusted EPS. These measures are used by RWC to assess operating performance and are defined in the Results Announcement dated 23 August 2021. These measures have not been subject to audit or review.

All figures are presented in Australian Dollars unless indicated otherwise. The sum totals throughout this presentation may not add exactly due to rounding differences.

The information in this presentation remains subject to change without notice. Circumstances may change and the contents of this presentation may become outdated as a result.

This presentation forms part of a package of information about Reliance Worldwide Corporation Limited. It should be read in conjunction with the Appendix 4E, 2021 Annual Report and the Results Announcement released on 23 August 2021.



Agenda

1. RWC Overview	4
2. Strategy Overview	8
3. Regional Strategies	12
4. FY21 Performance	20
5. FY22 Outlook	24





RWC Overview

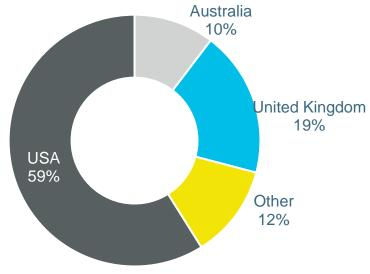


RWC is a leader in the design, manufacture and supply of water flow and control products and solutions for use in the "behind the wall" plumbing sector

- The leader in brass and plastic push to connect ("PTC") fittings in key geographies
- Majority of sales are to the repair and renovation ("R&R") end market
- Vertically integrated global manufacturer with a strong culture of innovation, leading R&D and engineering capability
- Extensive distribution networks of channel partners in all key geographies
- Successful history of M&A to augment product range and build market positions in new geographies and end-markets







RWC product portfolio



RWC's brands transform performance and efficiency for plumbing and heating and specialist industries around the world



57% of Net Sales:

- Push to Connect: 47%


- Other Fittings: 10%



12% of Net Sales



12% of Net Sales



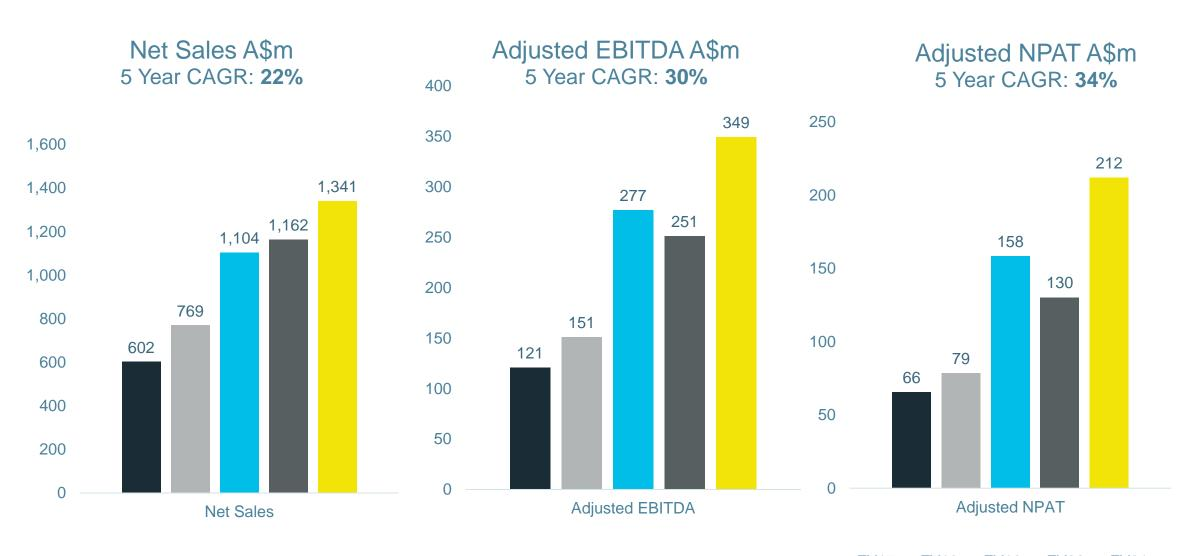
9% of Net Sales



10% of Net Sales



RWC 5-Year Post-IPO Performance History





Strategy Overview



Creating Value through Product Leadership

Create and deliver plumbing products that are the first choice for users



Solutions for the end-user

Distributor Relationships



Operational Excellence

Smart product solutions that improve contractor productivity, enable the DIYer, and make lives easier.

End user insights

New product development

Acquisitions

Increasing value for the distributor while providing broadest access to our products for the end-user.

Superior service

High value product

Brand management

Premium quality products and outstanding delivery performance, yielding margin expansion.

Lean manufacturing

Strategic sourcing

Logistics capability

Our Team

Supporting and developing our people, supporting and caring for the broader community



Our Values (our S.P.I.R.I.T.)









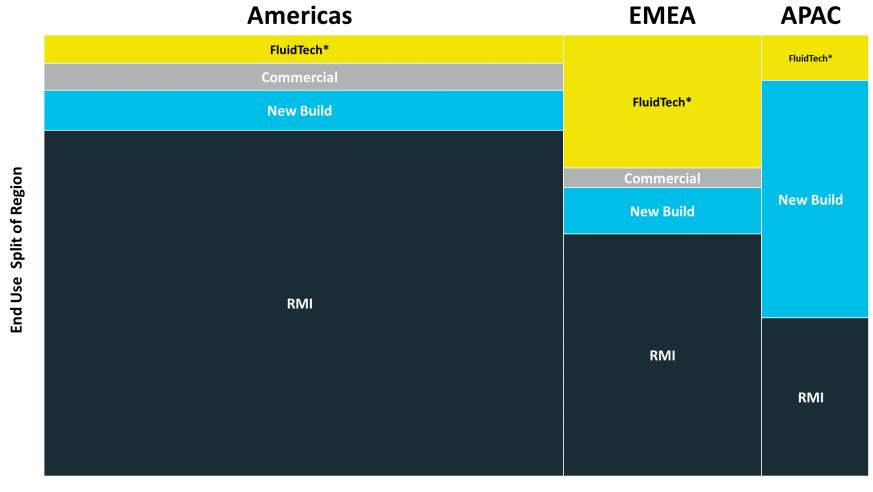


Together we are one Team



End Use by Region

Core RMI market represents significant share of global end use segments



Region Split of Total



Regional Strategies



Americas: stable historical growth and key fundamentals support core repair segment

Long term market growth of 2% to 3% annually

Highly Correlated Indicators for RMI

Increasing Home Values

Existing Home Sales

Historical Category Focused Metrics

Non-Discretionary (Repair)

Kitchen and Bath Remodel

Key Driving Fundamentals

Median Age of Housing Stock

Household Formations

Residential Maintenance and Improvement

2.5% CAGR (1995 to 2019)

Internal water pipes (and fittings) repaired or replaced 3% CAGR

Plumbing Fixtures **7% CAGR**

(1995 - 2019)

Kitchen and Bath Remodels

4% CAGR

(1995 - 2019)

Median age of housing stock 2% CAGR

Total housing stock

1% CAGR

(2001 - 2019)

Data shows RMI activity follows household formation spikes

Household Formation 1% CAGR (1995 -2019)

2018 to 2028 12M new households: 1% CAGR

12



Americas growth plan

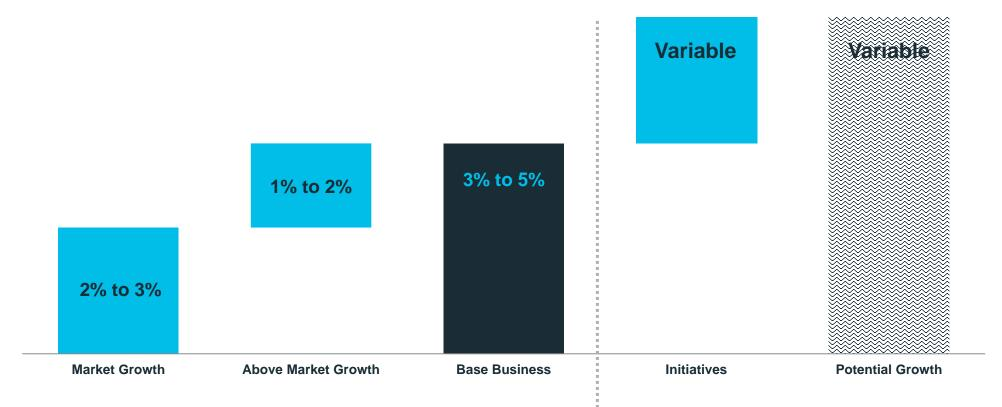
Utilise strength of brand, product offering and focused innovation approach across distribution network to expand market share

	Goals	Representative initiatives
Demand	Own the project	 Commercial end market selling investment Extend brands to new categories Add proven solutions requested by the Pro
Reach	Available	 Expand access to acquired product offering (HoldRite and JG) Capture additional shelf space Creative SKU placement and merchandising
Innovation	Customer needs	 Continued expansion of HoldRite providing differentiated entry point into commercial Continue innovating within fittings
M&A	Build offering	Programmatic M&A linked to strategy filling product and capability gaps



US Growth Estimate – Potential Upside

In any given period, targeted base business growth rate with upside from specific customer and product initiatives



Based on US core market growth, we can target 3% to 5% annual growth rate

Potential customer and product initiatives targeted on regular basis can provide upside but not possible to achieve every period



EMEA strategy

Enabling specific initiatives in UK and Europe to accelerate, expand and access

Key underlying drivers

Expand basket for existing end users with focus on driving innovative, time saving product

Leverage strength of brands

Utilise core operational and execution competencies



Accelerate... Expand... Access

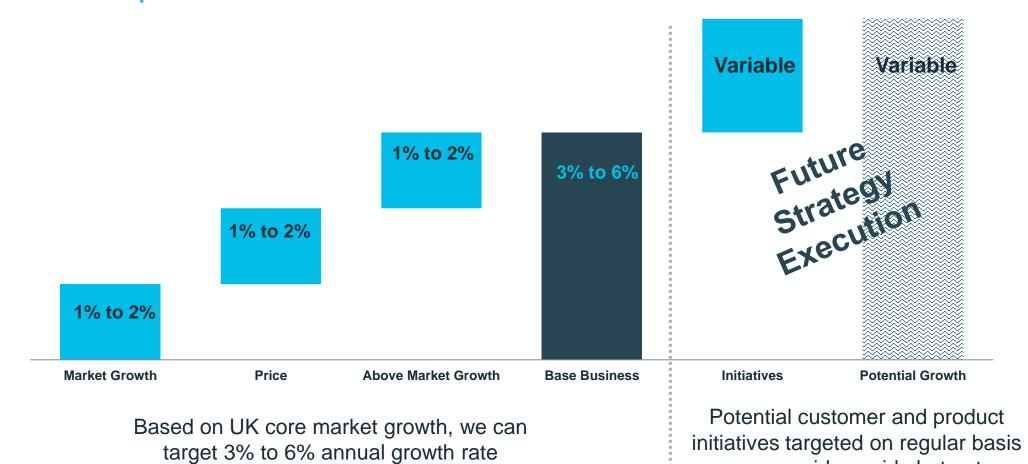
UK Goals **Plans** P&H RMI: expand share and Achieve offering in core market through profitable growth continued focus on Speedfit in core, repair range, underfloor heating, and and leveraging combined RWC maintenance and JG portfolios for complete market solutions P&H domestic new build: supplement existing regional Grow into builder accounts with select adjacent national, volume developers plumbing and P&H commercial: evaluate heating end use product and capability segments requirements to further penetrate adjacent commercial market

Continental Europe							
Goals	Plans						
Continue to develop FluidTech markets in Europe	FluidTech: further develop existing markets with required product development and support						
Grow into adjacent Fluid Technology end markets in Europe	• FluidTech: develop new FluidTech end markets and support global penetration (Americas, APAC) of existing markets						
Enter select European geographies	P&H RMI: prioritize specific European geographies for penetration of P&H markets organically and/or inorganically						



UK Growth Estimate – Potential Upside

In any given period, targeted base business growth rate with upside from specific customer and product initiatives



can provide upside but not possible to achieve every period



APAC: Australian Core Growth Initiatives

Evolving market conditions and new opportunities drive our growth in our core market



End users and channels

What We Deliver

Value Creation

Wholesale

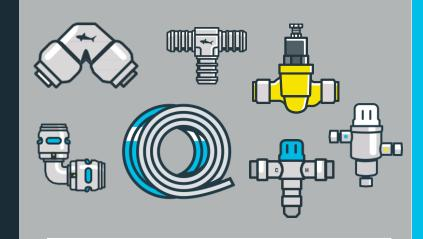
We support the Licensed Plumber network through a broad range of Wholesalers.

Hardware

We leverage a limited product range to DIY and emergency repairs through key Hardware chains.

OEM

We partner with several targeted OEMs to provide key components and partnered product development services.





- Full Wholesaler support package including training and full customer care service
- Broad product offering covering all 'back of wall' needs.
- Optimized order administration and management.
- Targeting 100% delivery in full on time.
- Intimate interactions in supply chain efficiency and engineering support to optimize product integration.
- High volume capacity to match all levels of demand.



APAC growth strategies and priorities

Driving core product initiatives to serve existing markets and emerging opportunities





FY21 Financial Performance



RWC financial snapshot for year ended 30 June 2021

Net sales

\$1,341 million

+15% growth overall¹

+25% in constant currency

Adjusted EBITDA

\$349.2 million

+39% on pcp

Adjusted NPAT

\$211.9 million

+63% on pcp

Operating cash flow

\$334.3 million

+20%

Cash conversion: 98%

Net debt reduction

\$128.3 million

Net debt \$173.9 million Net leverage ratio² at 0.51x Final dividend

7.0 cps

Total FY21 dividends

13.0 cps

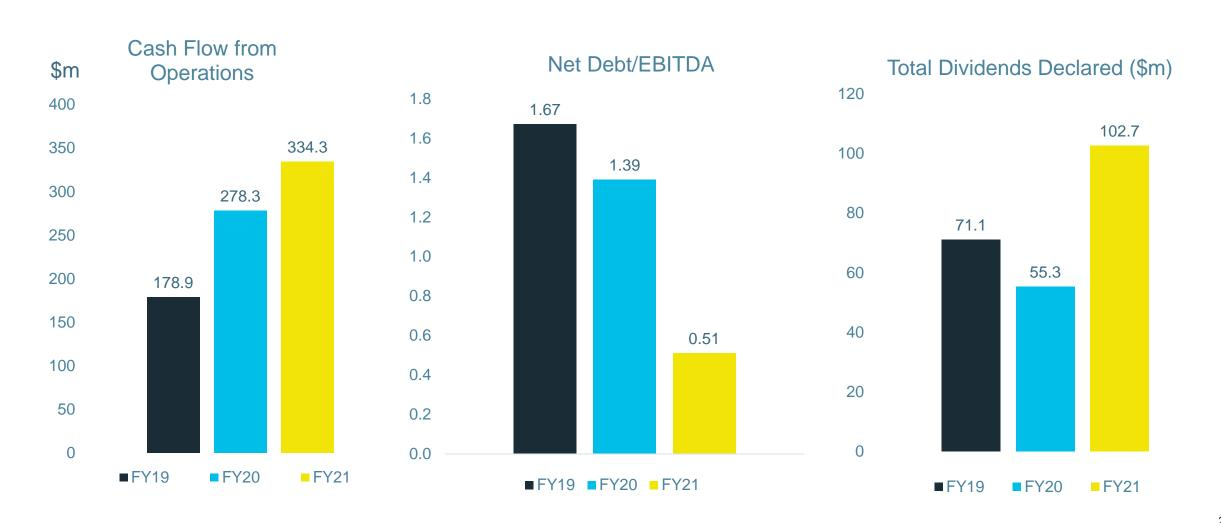
¹ Growth rates expressed as change over comparative period for the year ended 30 June 2020

² Net Debt/FY21 Reported EBITDA of \$340.7m



Strong operating cash flow performance

Cash generated enabled further reduction in net debt and higher FY21 dividend





FY21 Revenues reflect COVID and US freeze impacts

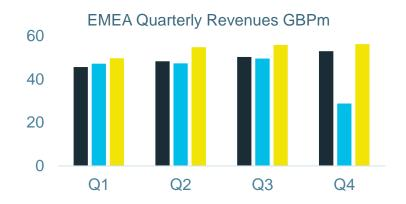
Strong growth on a 2-year basis in all regions













RWC's Capital Management approach

Capital management approach aims to minimise the cost of capital and ensure ongoing access to funding to meet future requirements

Strong Financial Focus	Value creation			Capital management		
Improving long term margins and returns	Organic Growth	Capital Investment	Acquisitions	Capital structure	Consistent dividends	Capital returns
 Margin expansion through continuous improvement initiatives Strong operating cash flow performance Maintenance of investment grade equivalent credit metrics Improving return on equity 	Above-market growth in 3 regions: • Americas • APAC • EMEA	Ongoing investment in: • capacity expansion • core new product development Ongoing assessment of operational footprint and supply chain optimisation	 M&A aligned with strategy: Fill gaps in product range Expand distribution or end-user scope Broaden geographic presence 	Target Leverage Range: Net Debt to EBITDA of 1.5 - 2.5 times	Target Dividend Payout Ratio: 40-60% of NPAT Franked to the extent possible – estimated at less than 30%	On-market Share Buybacks: Preferred means of distributing excess cash beyond dividends Assessed when appropriate



Outlook



Outlook for FY 2022¹

RWC will provide expanded quarterly trading updates from the first quarter of FY2022

PRICES:

- Average price rises announced in FY2021 of 6% will mitigate inflation impacts
- Price increases will flow through to Sales in FY22, regional variations will reflect different product mix and cost bases
- Price increases may be margin dilutive by up to 1% where they are applied to offset equivalent cost increases with no net contribution to gross margins

COSTS:

- Price increases are expected to fully offset commodity input cost increases
- Commodity prices and other cost inflation will require a dynamic approach to pricing and cost management
- Expenditure on travel, entertainment and marketing expected to increase in FY22 from suppressed levels in FY21

CASH FLOW:

- Cash flow from operations will be impacted as we re-build inventory levels in the first half
- Cash for investing activities will include:
 - Payment on completion of LCL acquisition for A\$37m
 - Increased capital expenditure of A\$80m to A\$90m





AMERICAS:

- COVID brought about a step change in residential remodelling activity in FY21
- Home remodelling activity is expected to remain strong given fundamentals in core US residential segments
- FY22 sales (excl freeze) expected to continue to grow at above market rates, but growth rate expected to moderate from the abnormally high rates of FY21
- Sales growth drivers will include price impacts, new products and marketing initiatives, overall market growth (excl. price)

ASIA PACIFIC:

- Increases in residential dwelling approvals in Australia expected to translate into ongoing strong construction activity levels
- House price appreciation and low interest rates should remain supportive of continued growth in the repair and remodelling sector
- Operating earnings will include contribution from LCL acquisition

EMEA:

- Repair and remodel activity expected to continue to be a strong performing sector within the UK construction industry
- Continental Europe demand expected to improve further with economies increasingly opening up



Summary



Summary

RWC is well positioned for future growth and resilience of the business has been demonstrated through the COVID-19 pandemic

- RWC is focused on creating value through product leadership
 - Solutions for the end-user: improving contractor productivity, enabling the DIYer
 - Value for distributors: increasing value on their shelf, providing broadest access to our product for end-users
 - Industry leading execution: premium quality, outstanding delivery performance, margin expansion
- Each region offers unique growth opportunities:
 - Americas: highest medium term growth potential from continued product range expansion and leveraging of strong brands and channel partner network
 - APAC: key Australian market relatively mature but ongoing new product opportunities
 - **EMEA:** leveraging John Guest brand and distribution network with expanded product range in the UK is highest strategic priority
- Selective M&A will be targeted to help achieve strategic objectives



Q&A



Appendix

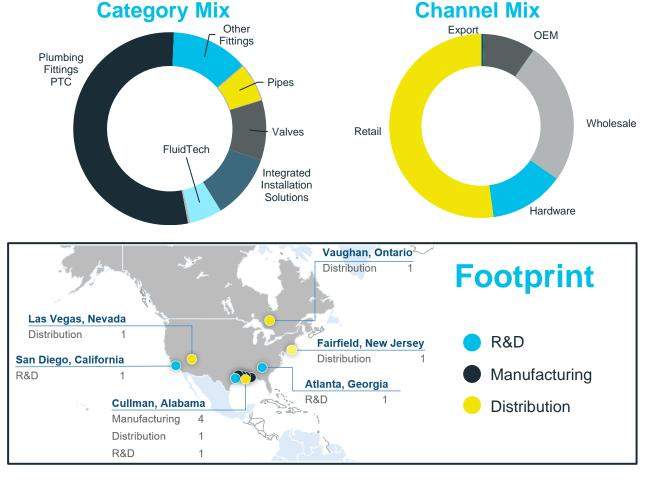


RWC Americas snapshot

(in USD)

Well positioned brands across a diverse product range serving multiple segments





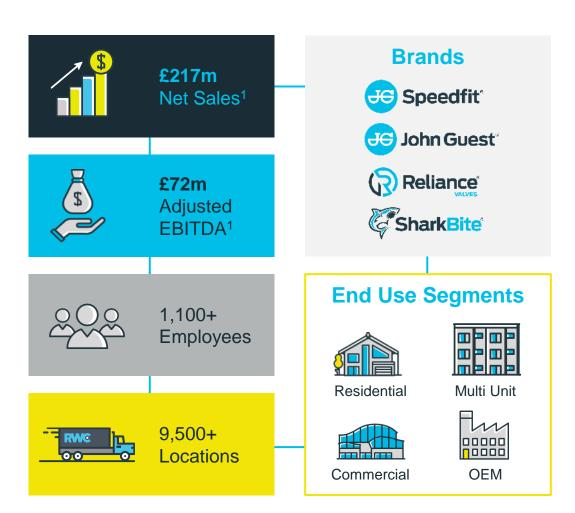
¹ Segment net sales includes \$2.5 million of intercompany sales to other segments; FY21 Results

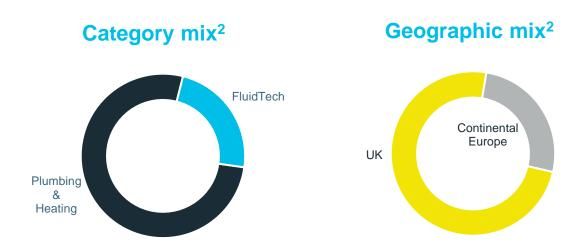
² EBITDA before one-off charge for warehouse consolidation

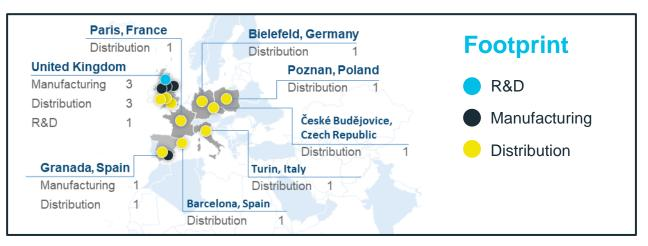


EMEA business snapshot

Exceptionally strong brands in a diversified set of markets and geographies







^{1.} FY21 actual results



RWC APAC snapshot

Exceptionally strong brands in a diversified set of markets, and geographies



